

ZCVRB47 DIRECT VENT LINEAR GAS FIREPLACE





The ultimate in Zero Clearance Direct Vent Fireplaces for new home construction or renovation, and your best choice for installation anywhere throughout your home.

ZCVRB47 DIRECT VENT LINEAR GAS FIREPLACE



ZCVRB47N Zero Clearance Direct Vent Fireplace – Natural Gas, ZCVRB47PL Porcelain Liners. (Shown with Vented Chase Installation – top of chase left open)

STANDARD FEATURES

- Hi/Low Millivolt or IPI valve system will operate during power failures.
- Decorative Bronze Glass
- Safety Screen Barrier

OPTIONAL FEATURES

Fan Kit

Heat activated with variable speed control

Wall Mount Thermostat

Standard On/Off or Programmable 5 day (weekday) and 2 day (weekend)

Remote Control

On/Off, Thermostat On/Off, Thermostat On/Off modulating, Thermostat On/Off modulating and fan control

Universal Light Kit Accent Lighting – Two Lamps

Porcelain Reflective Liner

Cannonballs

Enclosure Grill Front or Side

Surround Stainless Steel or Black





Safety Screen Barrier

STYLING







Porcelain Reflective Multi-coloured Liner Cannonballs

d Decorative Ember Glass - Bronze



THE ULTIMATE IN DESIGN, ENGINEERING & QUALITY

Model	ZCVRB47N/NE	ZCVRB47LP/I
Fuel	Natural	Propane
Gas Control	Millivolt / IPI	Millivolt / IPI
Input Max.	24,500 BTU	24,500 BTU
Input Min.	16,500 BTU	20,500 BTU
FE (P.4.1-15)	55.26% / 57.31%	55.01% / 57.10
Glass Size	40 ⁵ /8" x 13 ⁷ /8"	40 5/8″ x 13 7/8
Venting	4/7" Flex or 4 x 6	5/8" Hard Pipe

VENTED CHASE OPTION

The chase of the appliance may be vented to achieve Cool Touch Walls or reduced Mantel Clearances. The following options are available to vent the chase:

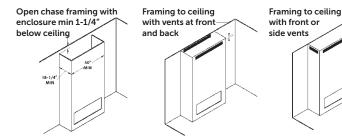
- The top of the chase can be left open.
- A grill can be installed on the front of the chase.
- If the chase bumps out into the room, side grills can be installed on each side of the chase.

Minimum enclosure height for a vented chase is 70" from bottom of fireplace, ventilation of a 105 in² of minimum free air opening is required. Choose between our V46EG Enclosure Grill or Custom Grill (if custom grills are used the louvers cannot slope) or adequate ventilation opening as stated in the manual. Grill or opening must be within 2" of chase top/ceiling.

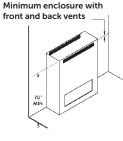


PF

0%



Minimum enclosure with front or side vents



NOTE: To vent the fireplace chase, removal of vent shields from the fireplace is required.

FIREPLACE DIMENSIONS

 Width
 Height
 Depth

 46 5/8"
 38 5/8"
 17 3/4"

Framing to ceiling,

with front or

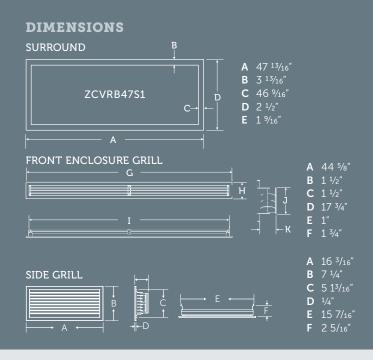
side vents

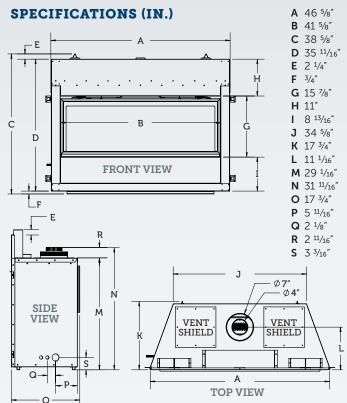
minimum enclosure

FRAMING DIMENSIONS

WidthHeightDepth47"38 3/4"18 1/4"** dependant of finishing material used.

Warm up your favourite room with the beauty of a Linear Fireplace.







2340 Logan Avenue Winnipeg, Manitoba, Canada R2R 2V3 Phone: (204) 632-1962 Fax: (204) 632-1960 www.kingsmanfireplaces.com

> Canadä ENERGUIDE Look for the EnerGuide Gas Fireplace Energy Efficiency Rating in this brochure Based on CSA P.4.1-15

ZCVRB47 DIRECT VENT LINEAR GAS FIREPLACE







d at any tin

f continuou or obligatio

Printed in Canada 01/19 - B102

FOR CALIFORNIA RESIDENTS ONLY: WARNING! This product can expose you to chemicals including Carbon Monoxide, that is an externally vented by-product of fuel consumption, which is [are] known to the State of California to cause birth defects or other reproductive harm. For more information, visit www.P65Warnings.ca.gov.